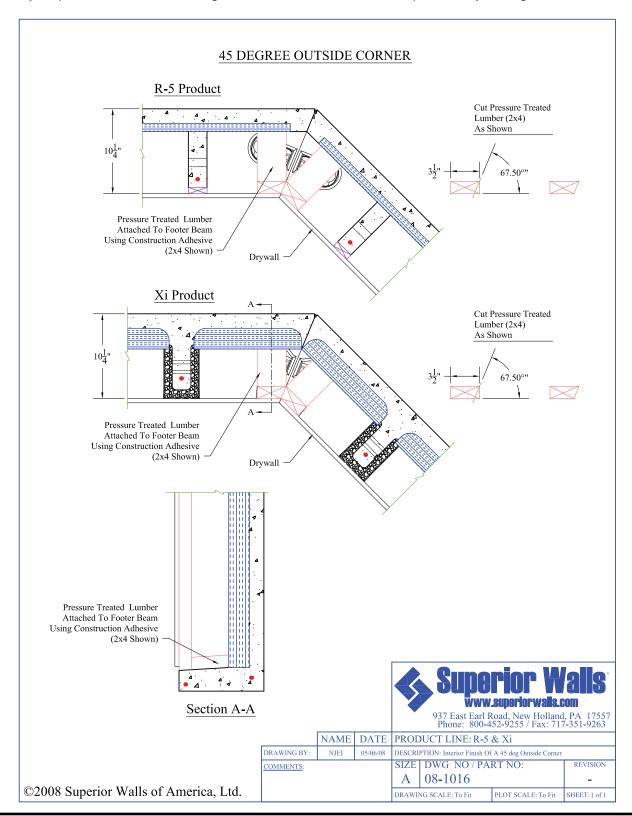
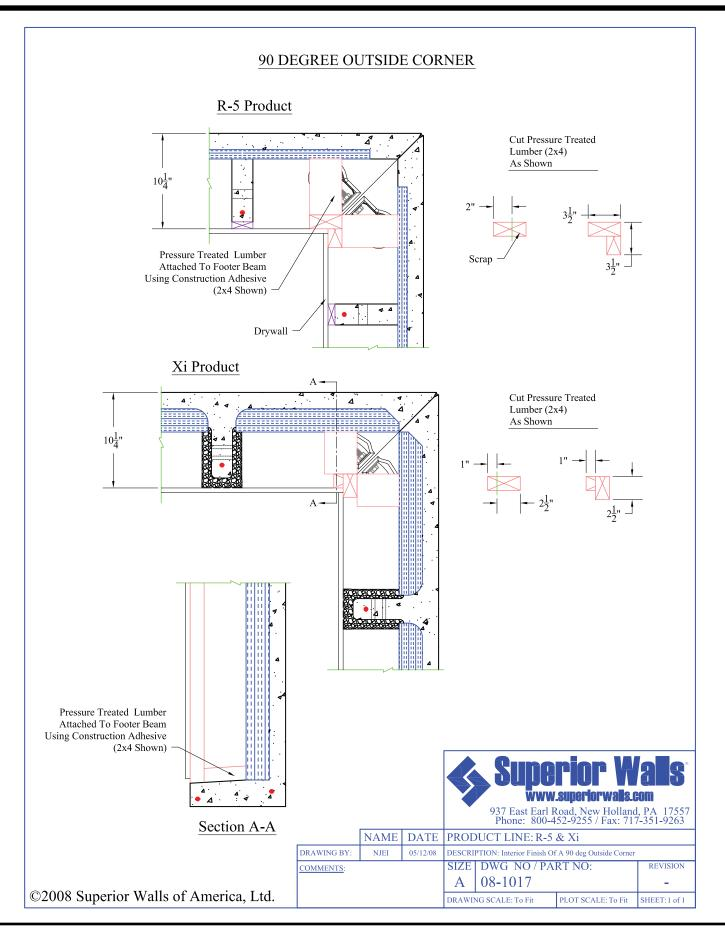
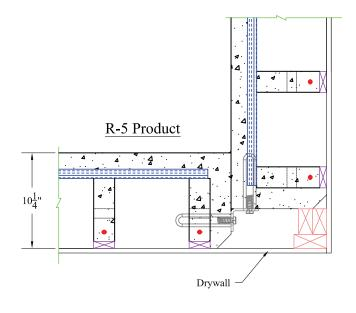
DRYWALL BLOCKING DETAILS

The following details provide possible methods that may be used to frame up the corners of Superior Walls panels for attaching drywall. A similar method or the combination of bolted 2x6 pressure treated studs (to the sides of the Superior Walls studs using the precast chase holes) with horizontal blocking pieces can be used to create points of attachment for heavy items such as television mounts or shelving. Any required additional blocking or nailers should be installed prior to drywalling.

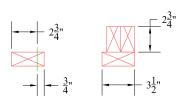


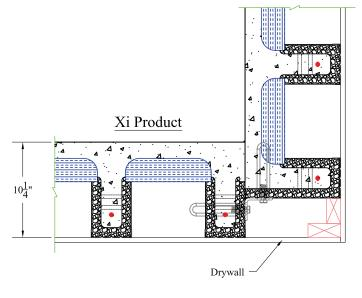


90 DEGREE INSIDE CORNER

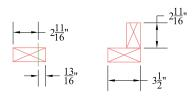


Cut Pressure Treated Lumber (2x4) As Shown





Cut Pressure Treated Lumber (2x4) As Shown





937 East Earl Road, New Holland, PA 17557 Phone: 800-452-9255 / Fax: 717-351-9263

DATE PRODUCT LINE: R-5 & Xi NAME DRAWING BY: DESCRIPTION: Interior Finish Of A 90 deg Inside Corner SIZE DWG NO / PART NO: COMMENTS: REVISION

©2008 Superior Walls of America, Ltd.